Consignes:

- Découper les bandes avec les 26 lettres de l'alphabet
- Demander aux élèves de les remettre dans l'ordre de l'alphabet pour reconstituer le dessin

Thanks for Downloading This Puzzle!

This printable is for personal or classroom use. By using it, you agree to not copy, reproduce, or change any content from the download, except for your own personal, non-commercial use.

You may not redistribute the contents of my downloads in whole or in part, for any reason.

If you found this pdf on a site other than teachingmama.org, it is being used in violation of my copyright. Please email me at angela@teachingmama.org if you see this.

Please do NOT link directly to the pdf file online (people must be able to visit my website to get the pdf).

Do NOT upload this file to a shared website (dropbox, mediafire, 4shared.com, forums, or your own blog).

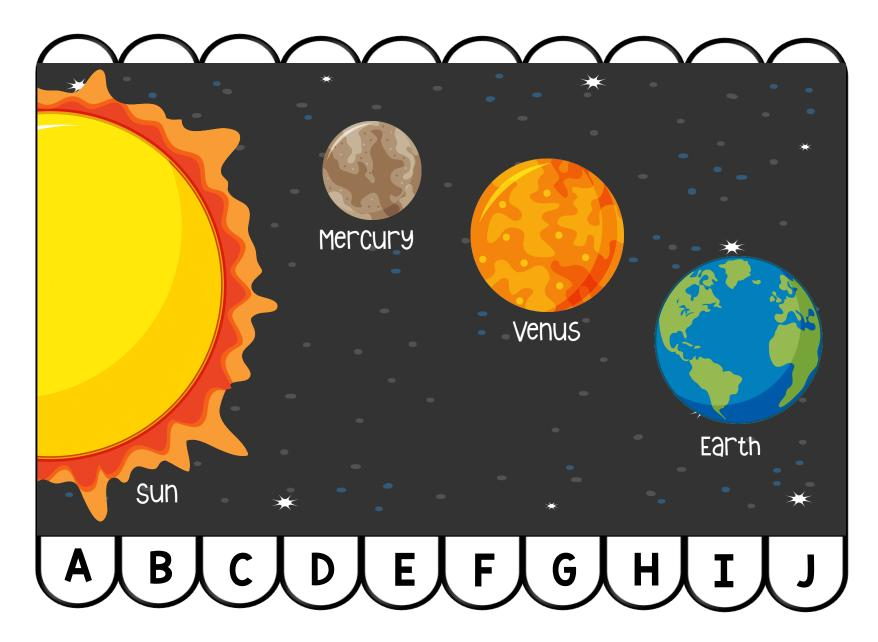
To create the puzzle, cut each letter apart and glue them onto large craft sticks. Then have the child put the puzzle together by putting the letters in alphabetical order.

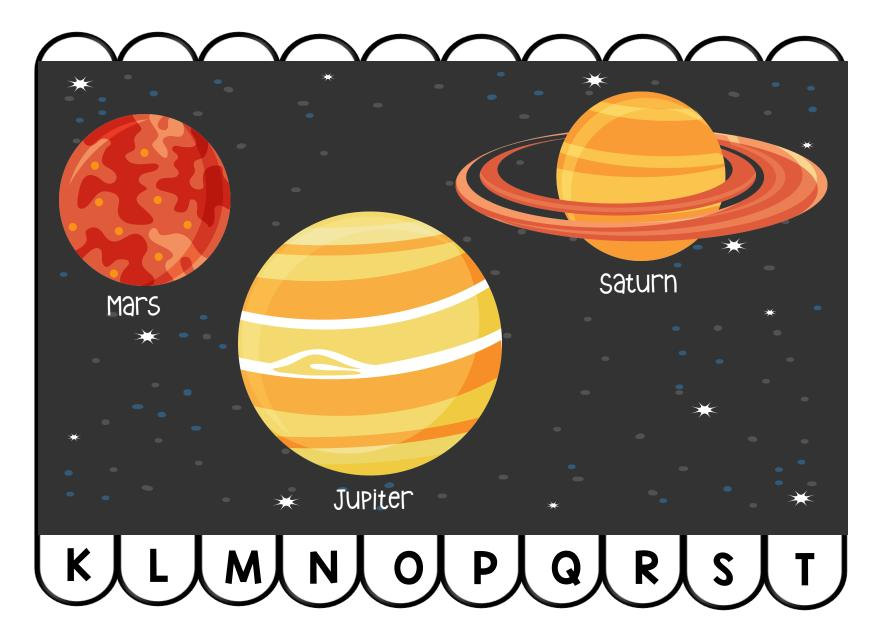
I hope you can use this printable in your own home or classroom setting. If you liked this printable, I would love it if you shared the link to my blog to others who may be interested.

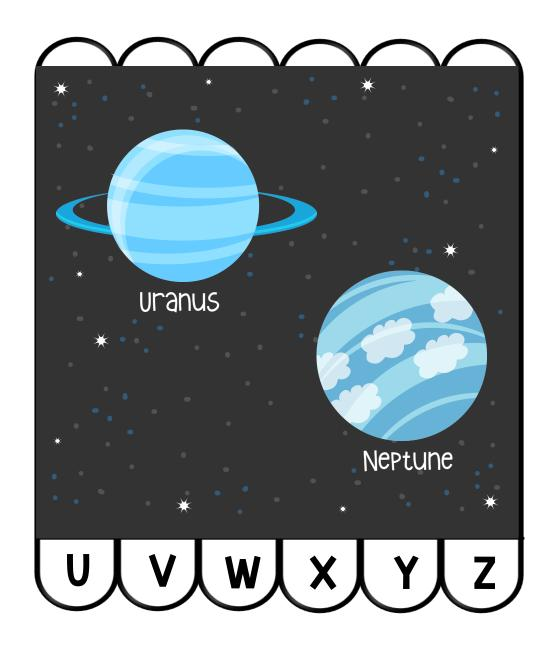
Thank you for agreeing to my Terms and Conditions and Happy Learning!
-Angela @ Teaching Mama

Clip Art Credit:

Jessica Weible







© 2016 teachingmama.org